



U Start Base Block™

18 7/16" × 12" × 3 1/2"

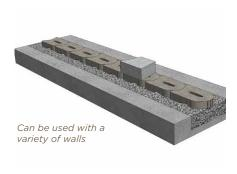



Introducing U Start Base
Block™, Belgard Hardscape's
newest product innovation.
U Start Base Block™ is a
universal base course for walls
that promotes cost savings and
installation time efficiency.



Product Features:

- Built-in hand-holds for easy installation
- Installs quickly and easily for improved jobsite efficiency
- · Strong, lightweight, and shaped to interlock to hold position
- Center core allows for aggregate interlock and frictional connection with base leveling pad
- Notches provide for easy alignment for straight walls and for a 6' radius
- Provides a sturdy base level for curves, 90 degree corners, columns, or straight walls





Installation Guide:

Step 1: Prep Site

Excavate a trench that's 10" inches deep and 24" wide.

Compact 6" of 3/4" crushed rock into the trench.

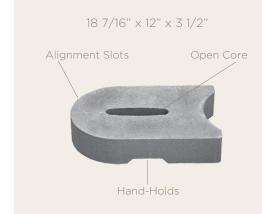
Step 2: Install Base Course

To install the buried base course, place U Start Base Block™ with hand-holds facing downward. Place U Start Base Block™ so they fully interlock from the top and bottom of the base block. Place the U Start Base Block™ directly in the center of the leveling pad for proper installation. Level the U Start Base Block™ from side to side and front to back to properly level the units.

Step 3: Install the Wall

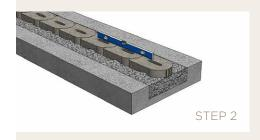
After the base course and U Start Base Block™ units have been installed, install the retaining or freestanding wall per project plans and product installation guides.

U Start Base Block™



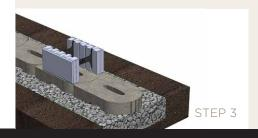


STEP 1





STEP 2A (Note: Sloped Grade Only)





Northfield, an Oldcastle Company One Hunt Court Mundelein, IL 60060 847-949-3600

For more info visit: Belgard.com

GET SOCIAL



/Belgard



/BelgardHardscapes



/BelgardHardscapes